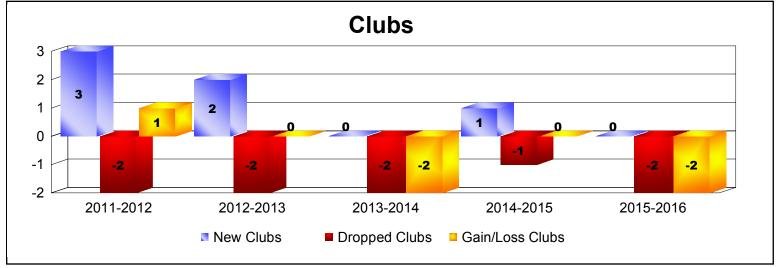
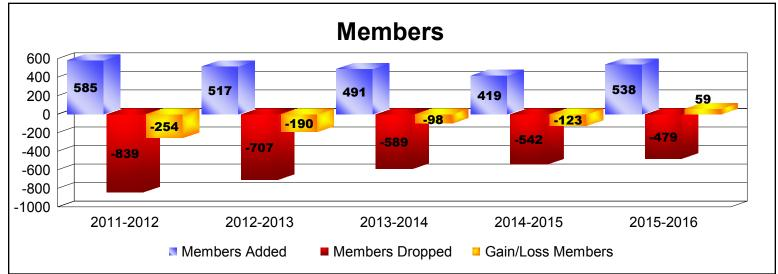
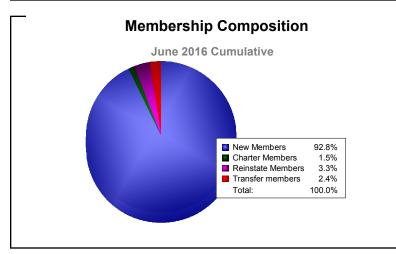
District 354 F

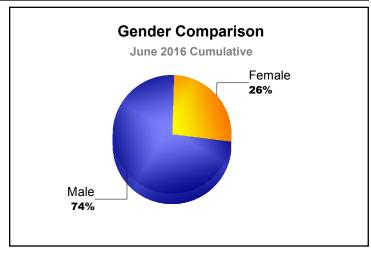
As of June 2016 Cumulative

Year	New Clubs	Dropped Clubs	Gain/ Loss Clubs	New Members	Charter Members	Reinstate Members	Transfer Members	Total Member Added	Total Members Dropped	Gain/ Loss Members
2011-2012	3	-2	1	442	99	15	29	585	-839	-254
2012-2013	2	-2	0	425	46	28	18	517	-707	-190
2013-2014	0	-2	-2	443	5	27	16	491	-589	-98
2014-2015	1	-1	0	360	34	19	6	419	-542	-123
2015-2016	0	-2	-2	499	8	18	13	538	-479	59
Average	1	-2	-1	434	38	21	16	510	-631	-121









MBR0065 Page 1 of 1 9/15/2016 10:43:58AM